#### **Gobi Hemp - Certificate of Analysis**



Manifest: 2408230001

Sample ID: 1A-GHEMP-2408230001-0002

Name: 1:1 CBD:CBDa Meyer Lemon Ginger Gummy - (RE84)(RE86)G224

Name. 1.1 CBD.CBDa Weyer Le

Type: Infused (edib

Client: GreenWay Tanasi, LLC

Address: 509 W College St, , Murfreesboro, TN 37130

Test Performed: Potency

**Report No:** P-2408230001-V2

 Receive Date:
 2024-08-23

 Test Date:
 2024-08-02

 Report Date:
 2024-08-26

 Sample Condition:
 Good

Method Reference: GH-OP-06

Scope: The content of 21 cannabinoids was determined by an in-house developed method certified by CDPHE for solvent extraction followed by High Performance Liquid Chromatography with Diode Array Detection.

Totals	mg/unit	mg/g	percent
Total THC	ND	ND	ND
Total CBD	21.57	4.79	0.48
Total CBG	ND	ND	ND
Total Cannabinoids	22.85	5.08	0.51
Total THC:CBD Ratio		NA	
Net Weight (g)	4.50		

Total CBD = CBD + (CBDA x 0.877); Total CBG = CBG + (CBGA x 0.877) Total THC =  $\Delta^9$  THC + (THCA x 0.877)

Cannabinoids	mg/unit	mg/g	percent
CBDVA	ND	ND	ND
CBDV	ND	ND	ND
CBDA	10.37	2.30	0.23
CBGA	ND	ND	ND
CBG	ND	ND	ND
CBD	12.48	2.77	0.28
Δ9 THCV	ND	ND	ND
Δ9 THCVA	ND	ND	ND
CBN	ND	ND	ND
CBNA	ND	ND	ND
EXO-THC	ND	ND	ND
Δ9 ΤΗС	ND	ND	ND
Δ8 THC	ND	ND	ND
Δ10-S THC	ND	ND	ND
CBL	ND	ND	ND
Δ10-R THC	ND	ND	ND
CBC	ND	ND	ND
Δ9 ΤΗСΑ	ND	ND	ND
CBCA	ND	ND	ND
CBLA	ND	ND	ND
CBT	ND	ND	ND

ND - not detected; T - trace; ULOQ - upper limit of quantitation;

Lab Comments: REF M#2408020008

Jon Person Director of Communication

2024-08-26

Date



This report has been prepared by Gobi Hemp Laboratory exclusively for our Client and their Authorized Representatives. All analytical work is conducted in accordance with a mutually agreed upon scope of work and the terms and conditions as expressed in the Gobi Hemp Laboratory Service Agreement. This report is not to be reproduced in whole or in part without prior written approval. The results shown on this report relate only to the samples submitted to the laboratory. Estimated Uncertainty available upon request. Only cannabinoids included in the table above are ISO/IEC 17025:2017 accredited.



### **Gobi Hemp**

#### **Microbial Contaminant Report - Certificate of Analysis**



Manifest: 2408230001

**Sample ID:** 1A-GHEMP-2408230001-0002

Sample Name: 1:1 CBD:CBDa Meyer Lemon Ginger Gummy - (RE84)(RE86)G224

Sample Type: Infused (edible)
Client ID: CID-50257

Client: GreenWay Tanasi, LLC

Address: 509 W College St, , Murfreesboro, TN 37130

Test Performed: Hemp Lab

**Report No:** M-2408230001-V2

Test Date:

Receive Date:

**Report Date:** 2024-08-26 **Sample Condition:** Good

Method Reference: MBH-OP-02, MBH-OP-03,

MBH-OP-05, MBH-OP-10,

MBH-OP-11

2024-08-23

**Scope:** Contaminant testing for the identified pathogens *Salmonella spp.* and *Shiga Toxin Virulence Genes*, *O26*, *O45*, *O103*, *O111*, *O121*, *O145* and *O157:H7* serogroups of Escherichia coli (STEC) was performed through Polymerase Chain Reaction (PCR) presumptive experimentation, and confirmed through cultural methodology where applicable. Results for *Salmonella spp.* and STEC are represented as a negative or positive determination, a negative result indicating no detection of the respective contaminant.

Total Yeast and Mold Count (TYMC)/Total Aerobic Count(TAC)/Total Coliform Count (TCC) were determined through 3M™ Petrifilm™ plating technology. The TYMC/TAC/TCC is represented as a count in colony forming units per gram (cfu/g).

Microbial Contaminants	Results
Salmonella spp.	ND
STEC	ND
Total Yeast and Mold	<100 CFU/g
Total Aerobic	<100 CFU/g
Total Coliform	<100 CFU/g

STEC - shiga toxin-producing *Escherichia coli*; TYMC - total yeast and mold count; TAC - Total Aerobic Count; TCC - Total Coliform Count; NT - Not Tested;

Lab Comments: REF M#2408020008

Jon Person Director of Communication

2024-08-26

Date



This report has been prepared by Gobi Hemp Laboratory exclusively for our Client and their Authorized Representatives. All analytical work is conducted in accordance with a mutually agreed upon scope of work and the terms and conditions as expressed in the Gobi Hemp Laboratory Service Agreement. This report is not to be reproduced in whole or in part without prior written approval. The results shown on this report relate only to the samples submitted to the laboratory. Estimated Uncertainty available upon request.



### **Gobi Hemp - Certificate of Analysis**



Manifest: 2408230001

1A-GHEMP-2408230001-0002 Sample ID:

Sample Name: 1:1 CBD:CBDa Meyer Lemon Ginger Gummy - (RE84)(RE86)G224

Client ID: CID-50257

Client: GreenWay Tanasi, LLC

Address: 509 W College St, , Murfreesboro, TN 37130 Test Performed: Hemp Lab

PE-2408230001-V2 Report No:

Receive Date: 2024-08-23 Test Date: 2024-08-09 Report Date: 2024-08-26 Sample Condition: Good Method Reference: GH-OP-11

Scope: The content of 60 pesticides were quantified using liquid chromatography coupled to multiple mass spectrometry (LC-MS2) equipped with electrospray ionization (ESI) in positive mode after sample extraction using methodology based on AOAC 2007 and EN 15662 standard procedures. Identification was based on the retention time of each compound and the product mass generated using single reaction monitoring (SRM), and quantitation was determined using external standard calibration.

Analyte	Reporting Level µg/g	μg/g	Analyte	Reporting Level µg/g	μg/ç
Avermectin B1a	0.1	ND	Hexythiazox	0.1	ND
Acephate	0.1	ND	Imazilil	0.1	ND
Acetamiprid	0.1	ND	Imidacloprid	0.1	ND
Aldicarb	0.1	ND	Kresoxim Methyl	0.1	ND
Azoxystrobin	0.1	ND	Malathion	0.1	ND
Bifenazate	0.1	ND	Metalaxyl	0.1	ND
Bifenthrin	0.1	ND	Methiocarb	0.1	ND
Boscalid	0.1	ND	Methomyl	0.1	ND
Captan	0.1	NT	Mevinphos*	0.1	ND
Carbaryl	0.1	ND	MGK-264	0.1	NT
Carbofuran	0.1	ND	Myclobutanil	0.1	ND
Chlorantraniliprole	0.1	ND	Oxamyl	0.1	ND
Chlordane	0.1	NT	Paclobutrazol	0.1	ND
Chlorpyrifos	0.1	ND	Pentachloronitrobenzene	0.1	ND
Clofentazine	0.1	ND	Permethrin*	0.1	ND
Coumaphos	0.1	ND	Imidan(Phosmet)	0.1	ND
Baythroid (Cyfluthrin)*	0.1	NT	Piperonyl Butoxide	0.1	ND
Cypermethrin*	0.1	NT	Propiconazole	0.1	ND
Dichlorvos	0.1	ND	Propuxor	0.1	ND
Diazinon	0.1	ND	Pyrethrin*	0.1	ND
Dimethoate	0.1	ND	Pyridaben	0.1	ND
Dimethomorph*	0.1	ND	Spinetoram	0.1	ND
Prophos	0.1	ND	Spinosad*	0.1	ND
Etofenprox	0.1	ND	Spiromefesin	0.1	ND
Etoxazole	0.1	ND	Spirotetramat	0.1	ND
Fenhexamid	0.1	ND	Spiroxamine	0.1	ND
Fenoxycarb	0.1	ND	Tebuconazole	0.1	ND
Fenpyroximate	0.1	ND	Thiacloprid	0.1	ND
Fipronil	0.1	ND	Thiamethoxam	0.1	ND
Flonicamid	0.1	ND	Trifloxystrobin	0.1	ND
Fludioxonil	0.1	ND			

NT - not tested; ND - not detected above Reporting Level; T - trace; \* Total of Isomers NT - not tested; ND - not detected above Reporting Level; T - trace; \* Total of Isomers

Lab Comments: REF M#2408020008

2024-08-26

Jon Person Director of Communication



This report has been prepared by Gobi Hemp Laboratory exclusively for our Client and their Authorized Representatives. All analytical work is conducted in accordance with a mutually agreed upon scope of work and the terms and conditions as expressed in the Gobi Hemp Laboratory Service Agreement. This report is not to be reproduced in whole or in part without prior written approval. The results shown on this report relate only to the samples submitted to the laboratory. Estimated Uncertainty available upon request.

# Gobi Hemp

### **Analytical Report - Certificate of Analysis**



Manifest: 2408230001

Sample ID: 1A-GHEMP-2408230001-0002

Sample Name: 1:1 CBD:CBDa Meyer Lemon Ginger Gummy - (RE84)(RE86)G224

Sample Type: Infused (edible)
Client ID: CID-50257

Client: GreenWay Tanasi, LLC

Address: 509 W College St, , Murfreesboro, TN 37130

Test Performed: Hemp Lab

**Report No:** R-2408230001-V2

 Receive Date:
 2024-08-23

 Test Date:
 2024-08-08

 Report Date:
 2024-08-26

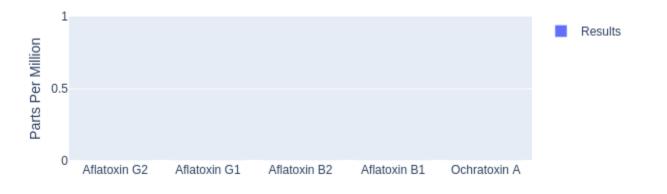
 Sample Condition:
 Good

Method Reference: GH-OP-16

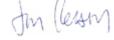
Scope: Ochratoxin and Total Aflatoxin were quantified using liquid chromatography coupled to multiple mass spectrometry (LC-MS/MS) equipped with electrospray ionization (ESI) in positive mode after sample extraction. Identification was based on the retention time of each compound and the product mass generated using single reaction monitoring (SRM). Quantitation was determined using external calibration.

Mycotoxins	LOD (ppm)	LOQ (ppm)	Reporting Limits (ppm)	Parts Per Million (ppm)
Aflatoxin G2	0.0019	0.0050	0.0050	ND
Aflatoxin G1	0.0011	0.0050	0.0050	ND
Aflatoxin B2	0.0017	0.0050	0.0050	ND
Aflatoxin B1	0.0015	0.0050	0.0050	ND
Ochratoxin A	0.0033	0.0050	0.0050	ND

ND - not detected; T - trace; ULOQ - upper limit of quantitation; LOD - limit of detection; LOQ - limit of quantitation



Lab Comments: REF M#2408020008



2024-08-26

Date

Jon Person Director of Communication



This report has been prepared by Gobi Hemp Laboratory exclusively for our Client and their Authorized Representatives. All analytical work is conducted in accordance with a mutually agreed upon scope of work and the terms and conditions as expressed in the Gobi Hemp Laboratory Service Agreement. This report is not to be reproduced in whole or in part without prior written approval. The results shown on this report relate only to the samples submitted to the laboratory. Estimated Uncertainty available upon request.



# Gobi Hemp

## **Analytical Report - Certificate of Analysis**



Manifest: 2408230001

Sample ID: 1A-GHEMP-2408230001-0002

Sample Name: 1:1 CBD:CBDa Meyer Lemon Ginger Gummy - (RE84)(RE86)G224

Sample Type: Infused (edible)
Client ID: CID-50257

Client: GreenWay Tanasi, LLC

Address: 509 W College St, , Murfreesboro, TN 37130

Test Performed: Hemp Lab

Intended Use: Inhaled or Audited Product

**Report No:** MT-2408230001-V2

 Receive Date:
 2024-08-23

 Test Date:
 2024-08-06

 Report Date:
 2024-08-26


 Sample Condition:
 Good

Method Reference: GH-OP-17

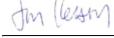
Scope: Arsenic, Cadmium, Lead and Mercury were determined by an Inductively Coupled Plasma Mass Spectrometer (ICP-MS) using an in-house developed method.

Elemental Impurities	LOD (ppm)	LOQ (ppm)	Parts Per Million (ppm)
Arsenic	0.007	0.025	ND
Cadmium	0.003	0.01	ND
Lead	0.003	0.01	ND
Mercury	0.0009	0.003	ND

ND - not detected; T - trace; ULOQ - upper limit of quantitation; LOD - limit of detection; LOQ - limit of quantitation



Lab Comments: REF M#2408020008



2024-08-26

Date

Jon Person Director of Communication



This report has been prepared by Gobi Hemp Laboratory exclusively for our Client and their Authorized Representatives. All analytical work is conducted in accordance with a mutually agreed upon scope of work and the terms and conditions as expressed in the Gobi Hemp Laboratory Service Agreement. This report is not to be reproduced in whole or in part without prior written approval. The results shown on this report relate only to the samples submitted to the laboratory. Estimated Uncertainty available upon request. Sample(s) tested at Gobi Analytical.

