Gobi Hemp - Certificate of Analysis

Manifest:	2306260005	Test Performed:	Potency
Sample ID:	1A-GHEMP-2306260005-0001	Report No:	P-2306260005-V1
Sample Name:	Tanasi Drink Additive - (RE53)(RE61)(RE78)(E28)T30	Receive Date:	2023-06-26
Sample Type:	Infused (edible)	Test Date:	2023-06-09
Client ID:	CID-50257	Report Date:	2023-06-26
Client:	GreenWay Tanasi, LLC	Sample Condition:	Good
Address:	509 W College St, , Murfreesboro, TN 37130	Method Reference:	GH-OP-06

Scope: The content of 21 cannabinoids was determined by an in-house developed method certified by CDPHE for solvent extraction followed by High Performance Liquid Chromatography with Diode Array Detection.

	mg/unit	mg/g
Total THC	4.35	0.14
Total CBD	1156.17	38.54
Total CBG	5.70	0.19
Total Cannabinoids	1258.68	41.96
Total THC:CBD Rat	io 1:2	265.79
Net Weight (g)	30	0.00
Total CBD = CBD + (CBDA x Total THC = Δ^9 THC + (THCA		CBG + (CBGA x
Cannabinoids	mg/unit	mg/g
CBDVA	5.26	0.18
CBDV	Т	Т
CBDA	628.09	20.94
CBGA	6.50	0.22
CBG	Т	Т
CBD	605.34	20.18
∆9 THCV	ND	ND
Δ9 THCVA	ND	ND
CBN	ND	ND
CBNA	ND	ND
EXO-THC	ND	ND
∆9 THC	4.35	0.14
Δ8 THC	ND	ND
Δ10-S THC	ND	ND
CBL	ND	ND
Δ10-R THC	ND	ND
CBC	5.48	0.18
Δ9 THCA	ND	ND
CBCA	ND	ND
CBLA	ND	ND
CBT	3.66	0.12

Lab Comments: Ref M# 2306070001

Kristen Kenworthy, Laboratory Operations Manager

This report has been prepared by Gobi Hemp Laboratory exclusively for our Client and their Authorized Representatives. All analytical work is conducted in accordance with a mutually agreed upon scope of work and the terms and conditions as expressed in the Gobi Hemp Laboratory Service Agreement. This report is not to be reproduced in whole or in part without prior written approval. The results shown on this report relate only to the samples submitted to the laboratory. Estimated Uncertainty available upon request. Only cannabinoids included in the table above are ISO/IEC 17025:2017 accredited.

• Gobi Hemp • • 3940 Youngfield St. • Wheat Ridge CO 80033 • ISO/IEC 17025:2017 Accredited • (303) 955-4934 •



Date

2023-06-26

Gobi Hemp - Certificate of Analysis



Manifest:	2306260005	Test Performed:	Hemp Lab
Sample ID:	1A-GHEMP-2306260005-0001	Report No:	PE-2306260005-V1
Sample Name	: Tanasi Drink Additive - (RE53)(RE61)(RE78)(E28)T30	Receive Date:	2023-06-26
Sample Type:	Infused (edible)	Test Date:	2023-06-08
Client ID:	CID-50257	Report Date:	2023-06-26
Client:	GreenWay Tanasi, LLC	Sample Condition	: Good
Address:	509 W College St, , Murfreesboro, TN 37130	Method Reference	e: GH-OP-11

Scope: The content of 60 pesticides were quantified using liquid chromatography coupled to multiple mass spectrometry (LC-MS2) equipped with electrospray ionization (ESI) in positive mode after sample extraction using methodology based on AOAC 2007 and EN 15662 standard procedures. Identification was based on the retention time of each compound and the product mass generated using single reaction monitoring (SRM), and quantitation was determined using external standard calibration.

Analyte	Reporting Level µg/g	µg/g	Analyte	Reporting Level µg/g	μg/g
Avermectin B1a	0.1	ND	Hexythiazox	0.1	ND
Acephate	0.1	ND	Imazilil	0.1	ND
Acetamiprid	0.1	ND	Imidacloprid	0.1	ND
Aldicarb	0.1	ND	Kresoxim Methyl	0.1	ND
Azoxystrobin	0.1	ND	Malathion	0.1	ND
Bifenazate	0.1	ND	Metalaxyl	0.1	ND
Bifenthrin	0.1	ND	Methiocarb	0.1	ND
Boscalid	0.1	ND	Methomyl	0.1	ND
Captan	0.1	ND	Mevinphos*	0.1	ND
Carbaryl	0.1	ND	MGK-264	0.1	NT
Carbofuran	0.1	ND	Myclobutanil	0.1	ND
Chlorantraniliprole	0.1	ND	Oxamyl	0.1	ND
Chlordane	0.1	ND	Paclobutrazol	0.1	ND
Chlorpyrifos	0.1	ND	Pentachloronitrobenzene	0.1	ND
Clofentazine	0.1	ND	Permethrin*	0.1	ND
Coumaphos	0.1	ND	Imidan(Phosmet)	0.1	ND
Baythroid (Cyfluthrin)*	0.1	NT	Piperonyl Butoxide	0.1	ND
Cypermethrin*	0.1	NT	Propiconazole	0.1	ND
Dichlorvos	0.1	ND	Propuxor	0.1	ND
Diazinon	0.1	ND	Pyrethrin*	0.1	ND
Dimethoate	0.1	ND	Pyridaben	0.1	ND
Dimethomorph*	0.1	ND	Spinetoram	0.1	ND
Prophos	0.1	ND	Spinosad*	0.1	ND
Etofenprox	0.1	ND	Spiromefesin	0.1	ND
Etoxazole	0.1	ND	Spirotetramat	0.1	ND
Fenhexamid	0.1	ND	Spiroxamine	0.1	ND
Fenoxycarb	0.1	ND	Tebuconazole	0.1	ND
Fenpyroximate	0.1	ND	Thiacloprid	0.1	ND
Fipronil	0.1	ND	Thiamethoxam	0.1	ND
Flonicamid	0.1	ND	Trifloxystrobin	0.1	ND
Fludioxonil	0.1	ND			

Lab Comments: Ref M# 2306070001

2023-06-26

Date

Kristen Kenworthy, Laboratory Operations Manager

This report has been prepared by Gobi Hemp Laboratory exclusively for our Client and their Authorized Representatives. All analytical work is conducted in accordance with a mutually agreed upon scope of work and the terms and conditions as expressed in the Gobi Hemp Laboratory Service Agreement. This report is not to be reproduced in whole or in part without prior written approval. The results shown on this report relate only to the samples submitted to the laboratory. Estimated Uncertainty available upon request.

Gobi Hemp Analytical Report - Certificate of Analysis



Accreditation #103051

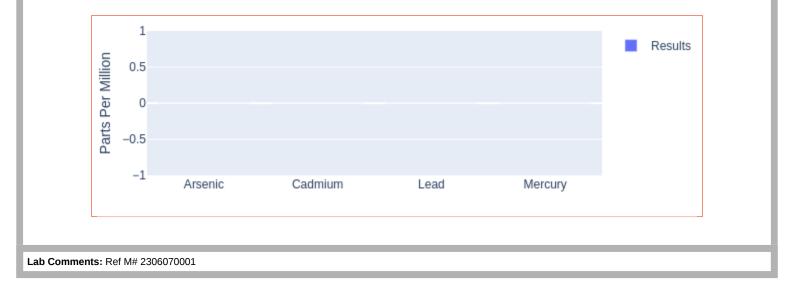
Manifest:	2306260005	Test Perfe
Sample ID:	1A-GHEMP-2306260005-0001	Intended
Sample Name:	Tanasi Drink Additive - (RE53)(RE61)(RE78)(E28)T30	Report No
Sample Type:	Infused (edible)	Receive D
Client ID:	CID-50257	Test Date
Client:	GreenWay Tanasi, LLC	Report Da
Address:	509 W College St, , Murfreesboro, TN 37130	Sample C
		Method R

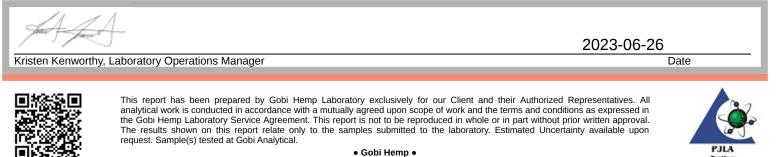
st Performed:	Hemp Lab
ended Use:	Inhaled or Audited Product
port No:	MT-2306260005-V1
ceive Date:	2023-06-26
st Date:	2023-06-09
port Date:	2023-06-26
mple Condition:	Good
thod Reference:	GH-OP-17

Scope: Arsenic, Cadmium, Lead and Mercury were determined by an Inductively Coupled Plasma Mass Spectrometer (ICP-MS) using an in-house developed method.

Elemental Impurities	LOD (ppm)	LOQ (ppm)	Parts Per Million (ppm)
Arsenic	0.007	0.025	ND
Cadmium	0.003	0.01	ND
Lead	0.003	0.01	ND
Mercury	0.0009	0.003	ND

ND - not detected; T - trace; ULOQ - upper limit of quantitation; LOD - limit of detection; LOQ - limit of quantitation





Gobi Hemp **Analytical Report - Certificate of Analysis**



Manifest:	2306260005
Sample ID:	1A-GHEMP-2306260005-0001
Sample Name:	Tanasi Drink Additive - (RE53)(RE61)(RE78)(E28)T30
Sample Type:	Infused (edible)
Client ID:	CID-50257
Client:	GreenWay Tanasi, LLC
Address:	509 W College St, , Murfreesboro, TN 37130

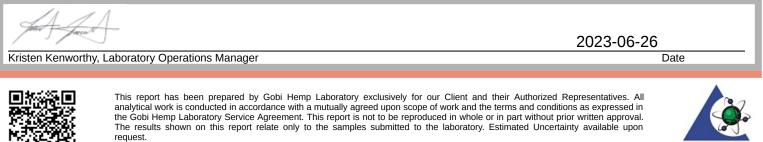
Test Performed:	Hemp Lab
Report No:	R-2306260005-V1
Receive Date:	2023-06-26
Test Date:	2023-06-08
Report Date:	2023-06-26
Sample Condition:	Good
Method Reference:	GH-OP-16

Scope: Ochratoxin and Total Aflatoxin were quantified using liquid chromatography coupled to multiple mass spectrometry (LC-MS/MS) equipped with electrospray ionization (ESI) in positive mode after sample extraction. Identification was based on the retention time of each compound and the product mass generated using single reaction monitoring (SRM). Quantitation was determined using external calibration.

Mycotoxins	LOD (ppm)	LOQ (ppm)	Reporting Limits (ppm)	Parts Per Million (ppm)
Aflatoxin G2	0.0019	0.0050	0.0050	ND
Aflatoxin G1	0.0011	0.0050	0.0050	ND
Aflatoxin B2	0.0017	0.0050	0.0050	ND
Aflatoxin B1	0.0015	0.0050	0.0050	ND
Ochratoxin A	0.0033	0.0050	0.0050	ND

ND - not detected; T - trace; ULOQ - upper limit of quantitation; LOD - limit of detection; LOQ - limit of quantitation







Gobi Hemp Microbial Contaminant Report - Certificate of Analysis



Manifest:	2306260005	Test Performed:	Hemp Lab
Sample ID:	1A-GHEMP-2306260005-0001	Report No:	M-2306260005-V1
Sample Name:	Tanasi Drink Additive - (RE53)(RE61)(RE78)(E28)T30	Receive Date:	2023-06-26
Sample Type:	Infused (edible)	Test Date:	
Client ID:	CID-50257	Report Date:	2023-06-26
Client:	GreenWay Tanasi, LLC	Sample Condition:	Good
Address:	509 W College St, , Murfreesboro, TN 37130	Method Reference:	MBH-OP-02, MBH-OP-03, MBH-OP-05 , MBH-OP-10, MBH-OP-11

Scope: Contaminant testing for the identified pathogens *Salmonella spp.* and *Shiga Toxin Virulence Genes*, *O26,O45*, *O103*, *O111*, *O121*, *O145* and *O157:H7* serogroups of Escherichia coli (STEC) was performed through Polymerase Chain Reaction (PCR) presumptive experimentation, and confirmed through cultural methodology where applicable. Results for *Salmonella spp.* and STEC are represented as a negative or positive determination, a negative result indicating no detection of the respective contaminant.

Total Yeast and Mold Count (TYMC)/Total Aerobic Count(TAC)/Total Coliform Count (TCC) were determined through 3M[™] Petrifilm[™] plating technology. The TYMC/ TAC/TCC is represented as a count in colony forming units per gram (cfu/g).

Results
ND
ND
<100 CFU/g
<100 CFU/g
<100 CFU/g

Lab Comments: Ref M# 2306070001

Kristen Kenworthy, Laboratory Operations Manager

2023-06-26

Date



This report has been prepared by Gobi Hemp Laboratory exclusively for our Client and their Authorized Representatives. All analytical work is conducted in accordance with a mutually agreed upon scope of work and the terms and conditions as expressed in the Gobi Hemp Laboratory Service Agreement. This report is not to be reproduced in whole or in part without prior written approval. The results shown on this report relate only to the samples submitted to the laboratory. Estimated Uncertainty available upon request.

